





1. School clubs



2.Out of school clubs and activities



June 2023 Rotherham CU **Learning Destinations**



Sport & Physical Activity

Eckington Swimming Pool & Fitness Centre Forever Swim by Susan High Hopes Riding for the Disabled Live and Learn Sports

NovaCity - Parkour & Freerunning Places for People Leisure Centres:

- Aston-cum-Aughton
- Maltby
- Rotherham (Town Centre)
- Wath-upon-Dearne







Premier Martial Arts

Rawmarsh Runstars

Sitwell Cycling Club



Rotherham Acro (acrobatic gymnastics)

Rotherham United Community Sports Trust

Rotherham Cheerleading Academy















Science, Technology, **Engineering & Maths**



Magna Science and Adventure

TOTAL & DROKERSON

Little Laboratory

History & Heritage, **Galleries & Museums**

Clifton Park Museum

Boston Castle









Literacy & Languages

Grimm & co

Rotherham Libraries:

Aston, Brinsworth, Dinnington, Greasborough, Kimberworth, Kiveton Park, Maltby, Mowbray Gardens, Rawmarsh, Riverside, Swinton, Thorpe Hesley, Thurcroft, Wath, Wickersley



Mental & physical health & wellbeing

Mini First Aid (Sheffield, Rotherham, Barnsley)



Find their details here:

www.childrensuniversity.co.uk/activity-search/



June 2023 Rotherham CU **Learning Destinations**



Theatre School Gillian Banks

Helen O'Grady Drama





Dance and Theatre





Uniformed Organisations



Liquid Dance Academy

Art, Culture & Music

Academy (Rotherham)

Rotherham Music

Maltby Miners' Welfare Training Band

Sarah Anne Bush Music



them here:



Not on the list?

If your activity provider isn't yet on the list, then nominate

https://bit.ly/CUNominatea

them to join us...and it's FREE!

LearningDestination We'll get in touch and invite



Multi-activity

11th Rotherham Guides (Whiston)

12th Rotherham Scout Group (Swallownest)

9th Rotherham Scout Group (Rawmarsh)

35th Rotherham (St James, North Anston) Scout Group

Family Learning &

Gulliver's Valley









Wanderlist

Kidzone Youth Club (Brinsworth)

Find their details here:

www.childrensuniversity.co.uk/activity-search/

*Watch this space for BRAND NEW Learning Destinations coming soon...




*Watch this space for BRAND NEW Learning Destinations coming soon...



Students will each have their own passport to collect stamps in and record their learning







Keep an eye out for this logo – this tells you if you are at a Learning Destination.

It has to be a registered Learning Destination!



3. Nominate clubs your child attends!



Not on the list?

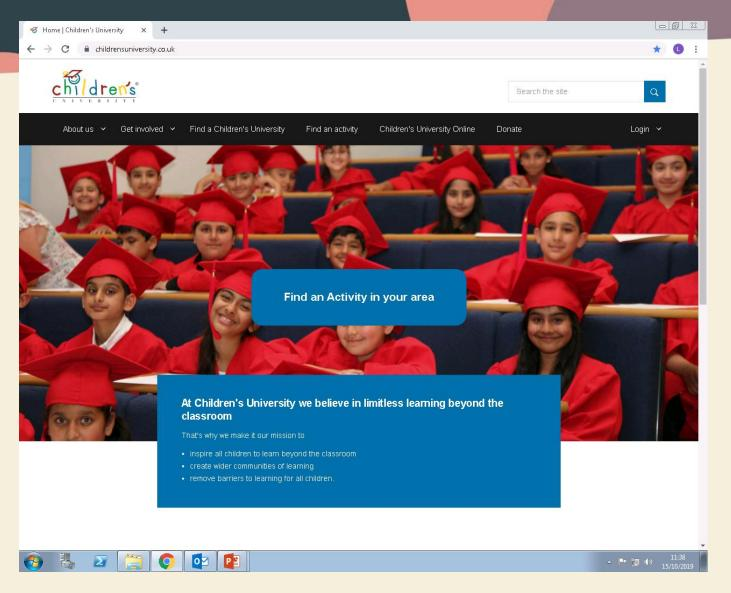
If your activity provider isn't yet on the list, then nominate them here:

https://bit.ly/CUNominatea LearningDestination

We'll get in touch and invite them to join us...and it's FREE!



4. Look for activities online



www.childrensuniversity.co.uk





5. Look for activities in the CU Newsletter



Welcome to the Summer edition of our Rotherham CU Passport Activity Newsletter. We'll be publishing a CU Passport Activity Newsletter just before each school holiday, packed full of fun activities and ideas to keep you busy - in this version, you can find cookery, science, arts and crafts, dance and drama, circus skills, trails and hunts, multi-sports and lots more!



In our newsletters, you'll find activities taking place across the town in the school holidays - and if your child has a Passport to Learning, they'll be able to earn CU credits for taking part in all of them! Ask in school if your child doesn't yet have a Passport to Learning. Some of the activities are FREE while some will need to be paid for, and some require booking in advance. We would always recommend contacting the Learning Destination (approved activity provider) before making a special journey to join them, and you can find contact details of ALL of our Learning Destinations here: www.childrensuniversity.co.uk

During 2020 and 2021, our friends at Sheffield CU published daily CU Home Learning Challenges and reached 98 of them by the end of the school year! You can find them and more here:

https://bit.ly/SCUHomeLearningChallenges1-98 https://bit.ly/SCUWeeklyEssentialSkillsChallenges We'll be sharing a selection of them in these newsletters, so why not have a go at completing them at home? You'll need to take your work into your school to show the staff, and why not tell them about all the things you learned, and how you developed a range of skills by completing the challenges? They'll give you an activity stamp code so you can enter it onto CU Online and claim your CU credits towards your next award.

If you see challenges published by other CUs, then do feel free to complete them too. To claim your CU credits for these, you'll need to show your work to your teacher in school, then they'll be able to give you your CU activity stamp code to add to CU Online.

You can find Learning Destinations in Rotherham and beyond at www.childrensuniversity.co.uk/activity-search or see our latest list at the end of the newsletter, as well as in Sheffield and Doncaster too, so why not visit some of them and collect EVEN MORE CU credits in your Passport to Learning? We're welcoming new Learning Destinations to Rotherham all the time - see details later in the newsletter, on how you can nominate an activity provider to join us! Make sure you're following us on Twitter

for our Rotherham CU news!











Challenge: I'm Unique!

has the same fingerprints as you - even if you are a twin! Being different to everyone else is called being 'unique' and isn't that great? It would be really boring if everyone was the same – had the same interests, talents, personalities. So, here's a challenge – pencil and colouring pens to help you to think about why you are unique. What makes you different from

everyone else? What is special about YOU? You'll also be able to have a really good look at your own fingerprint and create a beautiful piece of artwork which represents YOU!

Step 1: Ask an adult to help you find everything you need. Then, either apply a thin-ish cover of paint or felt tip pen to your thumb or a finger, and quickly print it onto some plain paper. Keep printing your thumb or finger (without adding any more paint) until all the paint has been used up.

Step 2: Let the prints dry then take a closer luck. Find the print which show up your fingerprint pattern the best - you should be able to see lots of

Step 3: Now take a plain piece of paper and copy the main lines of your fingerprint. Look really closely and draw feint lines to begin with. Look for lines, take another close look at your fingerprint and fill in the remaining lines but make sure you leave spaces between the lines that are big

Step 4: Once you've drawn the lines, it's time to start thinking about what makes you unique. What is special about you? How might your best friend describe you? It might be that you're kind, helpful, friendly? You might be a talented artist, dancer, or footballer. You might be really helpful at home or someone who makes peop laugh. Start writing these things along the lines of your fingerprint

your fingerprint. Maybe a different colour for each line? It's your fingerprint so the design is up to you!

Step 6: If you need to make your writing stand out from the colours, why not go over the words with a black colouring pencil or pen? Make sure you show your artwork to an adult. You could talk about why you chose to write the things you did. What might you write if you were describing your adult, brother, sister, or friend?

You can collect 1 CU credit for completing this task. To claim your credit, show evidence of your learning to your teacher in school. They''ll give you your CU Orline Activity Stamp Code and you can enter this onto CU Online to claim your credit. If you need more I sak in school! We can't wait to see your work!

Which skills will I












www.rotherham.gov.uk/libraries





6. Graduation



Credit Targets

Children's University Undergraduate Level 30 to 400 hours of learning

	Bronze	Silver	Gold
Awards	30	65	100
Certificate	130	165	200
Diploma	230	265	300
Degree	330	365	400