# Passport Activity Newsletter

# Cotober 2023

Welcome to the **October edition** of our Rotherham CU Passport Activity Newsletter. We'll be publishing a CU Passport Activity Newsletter just before each school holiday, packed full of fun activities and ideas to keep you busy – in this version, you can find arts and crafts, sign language, nature, bug hunts, scarecrow trail, outdoor cinema, Parkour, football, gymnastics, mini trampolines, and more! You can also find info about the Rotherham Holiday Activities and Food (HAF) and eligibility.



In our newsletters, you'll find activities taking place across the town in the school holidays – and if your child has a Passport to Learning, they'll be able to earn CU credits for taking part in all of them! Some of the activities are FREE while some will need to be paid for, and some require booking in advance. We would always recommend contacting the Learning Destination (approved activity provider) before making a special journey to join them, and you can find contact details of ALL of our Learning Destinations here: <a href="https://www.childrensuniversity.co.uk/activity-search">www.childrensuniversity.co.uk/activity-search</a>

During 2020 and 2021, our friends at Sheffield CU published daily CU Home Learning Challenges and reached **98** of them by the end of the school year! You can find them and more here: <u>https://bit.ly/SCUHomeLearningChallenges1-98</u> <u>https://bit.ly/SCUWeeklyEssentialSkillsChallenges</u> We'll be sharing a selection of them in these newsletters, so why not have a go at completing them at home? You'll need to take your work into your school to show the staff, and why not tell them about all the things you learned, and how you developed a range of skills by completing the challenges? They'll give you an activity stamp code so you can enter it onto CU Online and claim your CU credits towards your next award.

If you see challenges published by other CUs, then do feel free to complete them too. To claim your CU credits for these, you'll need to show your work to your teacher in school, then they'll be able to give you your CU activity stamp code to add to CU Online.

You can find Learning Destinations in Rotherham and beyond at <u>www.childrensuniversity.co.uk/activity-search</u> or see our latest list at the end of the newsletter, as well as in Sheffield and Doncaster too, so why not visit some of them and collect EVEN MORE CU credits in your Passport to Learning? We're welcoming new Learning Destinations to Rotherham all the time – see details later in the newsletter, on how you can nominate an activity provider to join us! Make sure you're following us on Twitter

for our Rotherham CU news!







Did you know?

#### The Passport to Learning is your key to exciting learning activities in and beyond Rotherham!

Looking for a new activity to try? Want some ideas for things to do nearby? Are you having a trip out somewhere? Going on holiday? Visiting friends and family? You can collect CU credits at museums, castles, forests, coastlines, mountains, cathedrals, zoos and lots of other famous landmarks in Rotherham and right across the UK.





ROTHERHAM

- Get a Passport to Learning. Ask in school how you can do this.
- Visit the website: <u>www.childrensuniversity.co.uk/activity-search</u>

# 2.Get in on the action!

- Use the website to find details of Learning Destinations before you go. Why not refresh your search whilst you're out and about?
- Visit them and learn lots! Look out for structured learning activities such as trails, talks by experts, quizzes and workshops (remember: only these structured activities count towards CU credits).

# **3.Get your CU credits!**

- **Collect your CU Activity Stamp.** Ask a member of staff at the Learning Destination for the code. Record it in your CU Passport to Learning.
- Claim your CU credits. Log into CU Online, enter your Activity Stamp Code and see your credits increase. Why not review the activity (tell us what you learned and what you thought about it), and we'll award some extra credits! Ask in school if you need any help.
















# Home Learning Challenges!



Sheffield CU published 98 Home Learning Challenges during the summer last year – everything from making sock puppets to mini Olympics, and curating your own museum to making slime!

Find them all here: https://bit.ly/SCUHomeLearningChallenges1-98





They published 5-part collections of challenges themed around the seven continents of the world!

Find them all here: <u>https://bit.ly/CUContinentsChallenges</u>



They published collections of Home Learning Challenges for the school holidays. Find them here:

Christmas holidays: https://bit.ly/SCUWinterHomeLearningChallenge2020

February holidays: <a href="https://bit.ly/SCUFeb2021HomeLearningChallenge">https://bit.ly/SCUFeb2021HomeLearningChallenge</a>

Easter holidays: <a href="https://bit.ly/SCUEaster2021HomeLearningChallenge">https://bit.ly/SCUEaster2021HomeLearningChallenge</a>



Spring holidays: https://bit.ly/SCUSpring2021HomeLearningChallenge



They have published a series of Home Learning Challenges focusing on essential life skills we believe every child and young person should be developing. These continue to be published on their social media channels on a Monday and Friday during Term Time in 2020/21.

Find them here: <u>https://bit.ly/SCUWeeklyEssentialSkillsChallenges</u>



**To claim your CU credits,** you'll need to show evidence of your learning to a member of staff in your school, so they can give you a CU Activity Stamp Code in your Passport to Learning. You can claim your credit using the code on CU Online.

# **CU Home Learning Challenge:** Paper Weaving!

You will need:

Plain card (empty cereal boxes are great for this!) Plain paper (different colours) Pencil Ruler (or other straight-edged object) Scissors

**Step 1:** Turn your card portrait way round. Measure and draw out a number of rectangles down the centre of your plain card, running across your paper (left to right). They need to be as equal in size, and as straight as possible. You could use the template attached to help.

**Step 2:** Cut out the rectangles as neatly as possible. Ask an adult to help if you need to.

**Step 3:** Cut your coloured paper into strips - as equal in size as possible. You might want to measure them first?

**Step 4:** Take your first coloured strip and thread it from the bottom, in and out, in and out, until you reach the top. Then, take your next strip of coloured paper, and thread it in and out, in and out, but this time from the top so it is threaded opposite to the previous strip.



ROTHERHAM



**Step 5:** Repeat this until your sheet of card is full of beautiful, brightly coloured weaving!


**Step 6:** You could repeat this activity using different shaped card - get creative!

Remember to show evidence of your learning to a teacher in school (photos, videos, art work, etc.) and they'll give you the CU Activity Stamp Code to enter onto CU Online and claim your credits

What skills will I be developing in this challenge?







# **CU Home Learning Challenge:** Learn to Sign Your Name!



No, you won't need to create a new autograph or signature! We'd like you to learn some sign language!

#### You will need:

- Your fingers!
- Access to the internet if you want to play some sign language games (<u>https://www.british-sign.co.uk/fingerspelling-alphabet-charts</u>)

Have a look at the alphabet charts attached to this challenge (you can also download them from the link above).

**Part 1:** Can you use the fingerspelling charts to identify the letters to spell out 'CU' for Children's University?

**Part 2:** Work out how to spell your name. Maybe you could learn how to spell the names of other people in your house, your friends, or even your teacher's name?



Part 3: Can you learn to spell out a short sentence or

message? Perhaps 'Thank you', or 'We love you'? Can you get someone to take photos/video of you signing your message letter by letter, then put them together into a picture to send to someone? Or maybe even a short video of you signing your message? We'd love to see them too <a href="https://www.british-sign.co.uk/shp/product/introducing-british-sign-language-enrolment/">https://www.british-sign.co.uk/shp/product/introducing-british-sign-language-enrolment/</a>

**Part 4:** If you're enjoying this activity, there are lots of signs that mean whole words rather than single letters - such as names of family members (Mum, Dad, sister, etc.) or signs for greetings (hello, goodbye, etc.) See if you can learn these too!

Remember to keep practising your new skill so you don't forget the signs!



Remember to show evidence of your learning to a teacher in school (photos, videos, art work, etc.) and they'll give you the CU Activity Stamp Code to enter onto CU Online and claim your credits

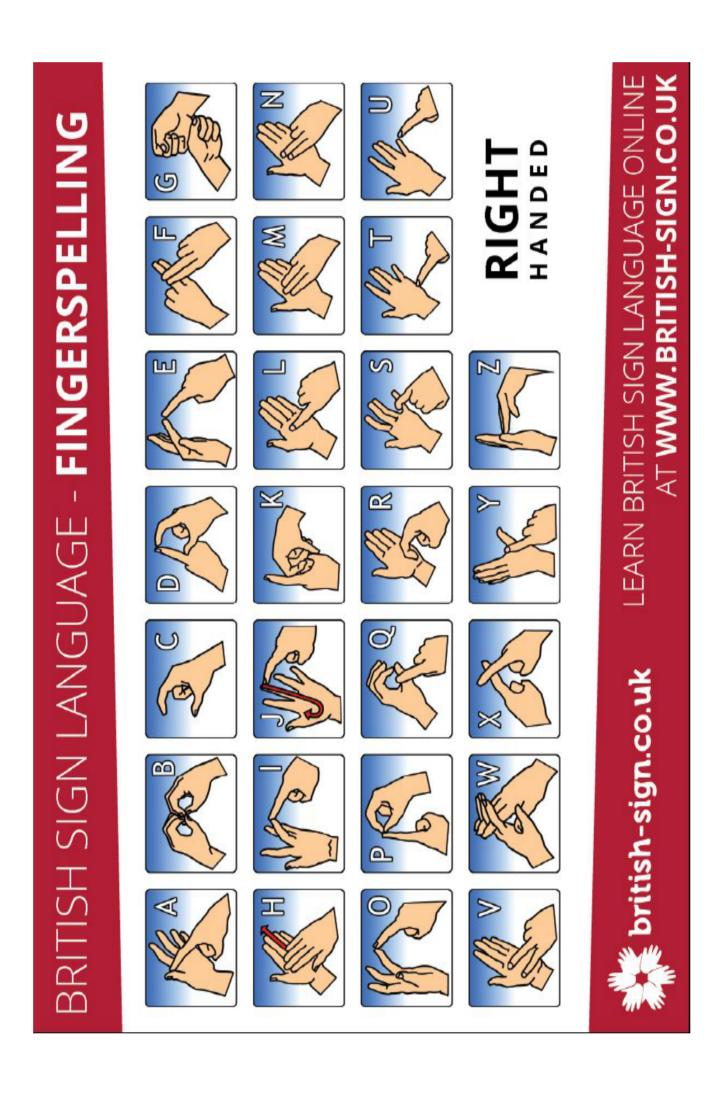


What skills will I be developing in this challenge?

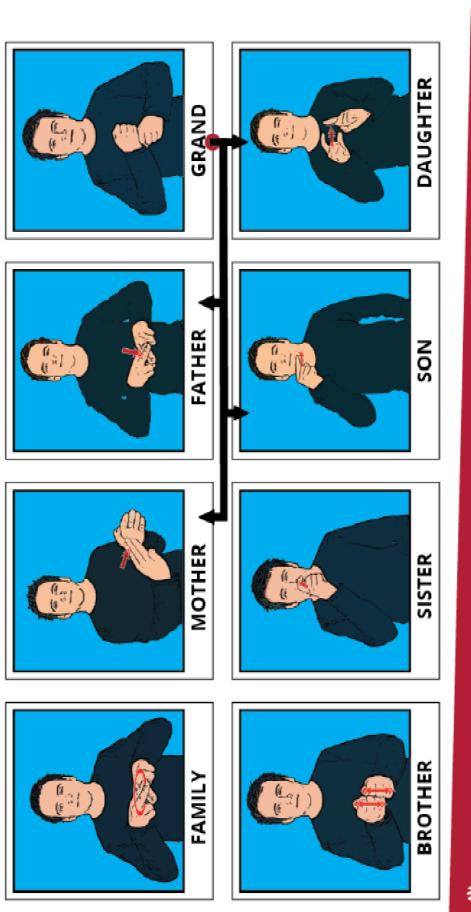













# www.british-sign.co.uk Learn British Sign Language online { british-sign.co.uk

# BRITISH SIGN LANGUAGE - GREETINGS



**ONLINE COURSE** Learn online from home - only £19.99 british-sign.co.uk

# CU Home Learning Challenge: ROTHERHAM

We're lucky enough that we don't have to travel far from our homes to reach a park, woodland or even just a copse (...the word for a small group...) of trees. So, we want you to get out and about and do some tree spotting.

#### What you will need:

- A small bag to collect leaves in
- The leaf hunt sheet attached
- Paper, pencil crayons, pencils, etc.
- Glue



**Step 1:** With an adult, go for a walk. Find somewhere where there are at least a few trees, but the more trees, the better. A woodland is perfect!



**Step 2:** Choose one tree. Look at its shape from a distance - is it more rounded, or triangular (narrower at the top than the bottom), or even more of an oblong shape(tall and thin)?

**Step 3:** Look at the trunk closely if you can. What is the bark like? Is it smooth or rough?

**Step 4:** Look at the shape of the leaves - what shape are they? What are the branches like?

**Step 5:** Collect a leaf (look to see if there are any on the floor that have fallen off and choose these first). If not, carefully and gently pull one off the tree. Look closely at the leaf - what colour is it? How might you describe the leaf's texture? Is it thin and fragile or thick and waxy? Turn the leaf over - can you see the veins running along it? This is where the water runs from the tree's trunk and along the branches and into the leaf to 'feed' it and help it to grow.

**Step 6:** Look at the 'Leaf Hunt' sheet attached. Try and match your leaf to one on the sheet, to help you identify the type of tree you're looking at. Some of them are very similar, so make sure you look closely, including around the edges of the leaves! Keep the leaf you chose in your collecting bag.



**Step 7:** Find another tree and do the same. Try and find as many different type of leaves as you can. When you get home, could you use the leaves you collected to make a picture. You could even use the leaves as the bodies for characters, by drawing extra parts such as arms and legs, eyes, etc.!



Remember to show evidence of your learning to a teacher in school (photos, videos, art work, etc.) and they'll give you the CU Activity Stamp Code to enter onto CU Online and claim your credits What skills will I be developing in this challenge?









holly

Leaf hunt

Have you found any other leaves? Draw or stick them here and find out their names:



Start your own adventure at naturedetectives.org.uk Fun inatfler kid, her hav and acheab by the Woodland Treat is charty registered in Depland & Wake (24044) and Sociand (5000005) in Austream Fare, Garristen (631 GL) 0.2007 from registric and carry the deed, in the interface memory approaches and particles and an other redotes related that to an interface particle state that to an interface particle state to an experimental support of the COM Processing of the other redotes related to a construct particle state to an experimental support of the COM Processing of the other redotes related to a construct particle state to an experimental support of the COM Processing of the other redotes related to a construct particle state to a construct particle state to a construct support of the COM Processing of the other redotes related to a construct support of the COM Processing of the other redotes related to a construct support of the COM Processing of the other redotes related to a construct support of the COM Processing of the other redotes related to a construct support of the COM Processing of the other redotes related to a construct support of the COM Processing of the other redotes related to a construct support of the COM Processing of the other redotes related to a construct support of the COM Processing of the other redotes related to a construct support of the COM Processing of the other redotes related to a construct support of the COM Processing of the other redotes related to a construct support of the COM Processing of the other redotes related to a construct support of the Other redotes related to a construct support of the COM Processing of the other redotes related to a construct support of the Other redotes related to a construct support of the Other redotes related to a construct support of the Other redotes redotes redotes related to a construct support of the Other redotes red



# CU Home Learning Challenge: Garden Bug Hunt!

You will need –

- Pencil
- Paper
- Colouring pencils or felt tips

You could also use a magnifying glass however, this is not essential.

Step 1 – Step out on to your garden or in a park and look in any area. This could be in the grass, flowers and bushes or even on a concrete patch.

Step 2 – Have a good look around and see what bugs you can find. This may require you to be patient and quiet as some bugs can get scared when they hear noises or see people. Lots of bugs like to hide under things, so try turning over rocks, stones, sticks or try looking under large leaves.

Step 3 – Make a note of the bugs you see, and a description of what it looked like along with a drawing of each one you find. Remember to put any creatures back where you found them. Same too for any stones, rocks or logs you moved.

Step 4 - Could you go online and try and find the names of the bugs you found, or use the bug hunt sheet from the Woodland Trust above? You can find the full sheet and some top tips here: <a href="https://www.woodlandtrust.org.uk/blog/2019/04/minibeast-hunt/">https://www.woodlandtrust.org.uk/blog/2019/04/minibeast-hunt/</a>

Remember to show evidence of your learning to a teacher in school (photos, videos, art work, etc.) and they'll give you the CU Activity Stamp Code to enter onto CU Online and claim your credits



What skills will I be developing in this challenge?







## CU Home Learning Challenge: Create-Your-Own Jigsaws!

#### You will need:

Some paper or card (recycled boxes or packaging is great for this)...or... An old cereal box or similar, or a picture or poster you don't mind cutting up (ask an adult first!)

Pens or crayons

A ruler or something with a straight edge (if you want simple shaped pieces)

**Step 1:** Think about the picture that will be on your jigsaw. Jigsaws are most attractive and easiest to complete when the whole jigsaw is covered with colour. You could even fill the image with bubble writing and a positive, kind message for others to read when they complete your jigsaw?

**Step 2:** Get creative! You might want to draw out your design lightly in pencil first then make it as bright and colourful as you can, including the background. For younger children or those with special educational needs or disabilities, you could find an existing picture or poster (cereal box fronts are ideal!) to cut up, rather than designing their own image?

**Step 3:** Once you've finished your design, take a photo of it (you might need this later to help someone complete your jigsaw!)

**Step 4:** Turn your picture over and use your ruler (or straight-edged object) to draw faint pencil lines on the back. You could even draw more traditional jigsaw piece shapes like in the picture? Think about how the lines cross each other - what shape pieces do you want for your jigsaw? How many pieces will it have? How big/small do you want the pieces to be? Keep drawing lines until the whole picture is divided up. You could even draw wonky lines without a ruler or straight-edged object!

**Step 5:** Using your scissors carefully (you might need to ask an adult for help), cut along the lines. Take your time - it's not easy to cut along lines neatly! Count the pieces and keep them all together. You might want to write faint numbers on the back of the pieces so you know if you have them all each time you pack your jigsaw away!

**Step 6:** Give your jigsaw to someone else to complete. See if they can complete it without looking at the photo, but they might need it to help them. How long does it take them? Can anyone else in your house do it faster?

Remember to show evidence of your learning to a teacher in school (photos, videos, art work, etc.) and they'll give you the CU Activity Stamp Code to enter onto CU Online and claim your credits



What skills will I be developing in this challenge?











FROM SATURDAY 21ST - SUNDAY 29TH OCTOBER



SCARY SCARECROW TRAIL OUTDOOR CINEMA AUTUMNAL GARDENS FREE HALLOWEEN CRAFTS







ACTIVITY CAMPS MONDAY 23RD OCTOBER 2023 £14 PER CHILD, PER SPORT
WORLD CUP FOOTBALL ACADEMY GYMNASTICS & MINI VFIT
TRAMPOLINING ACADEMY

O Registration from 9:30am Presentation for all camps at 2:45pm

#### ACTIVITIES ARE FOR BOTH BOYS AND GIRLS - F2 TO YEAR 6

No refunds to be given and the transfer of children places is not allowed. Max 32 places per day per sport, first come first served to be booked on. Presentation's for all Camps from 2.45pm (15 minutes before the end of the day). Please note that offline payments will not be accepted. All children must wear appropriate footwear and clothing in order to participate, and must bring along with them their own drink and lunch for the day.

Wickersley Northfield Primary School, Northfield Lane, Wickersley, Rotherham S66 2HL.

#### You must book online by FRIDAY 20TH OCTOBER 2023

to secure your childs place all payments must be made online before participation can take place.

Online booking only at: WWW.LIVEANDLEARNSPORTS.CO.UK Live & Learn Sports Director: Mr M Richardson Mobile: 07834 005469





# ROTHERHAM **HEALTHY HOLIDAYS**



funded by the Department for Education's Holiday Activity and Food Programme. The aim of the programme is to make funded places Foundation Stage 2 to Year 11.



繱 Department for Education





# ROTHERHAM HEALTHY HOLIDAYS

Rotherham Healthy Holidays partner with a range of organisation across the borough over the Easter, Summer, and Winter school holidays to deliver the Holiday Activity and Food Programme. Each programme will last at least 4 hours a day over 4 days at Easter and Winter and 16 days over Summer.

At each programme children will take part in enriching activities, physical activity and receive a healthy meal.

The programme offers funded places to those who are eligible and aged from Foundation Stage 2 to Year 11. Some providers also offer good valued paid places.

To find out if you are eligible, please visit: www.rotherham. gov.uk/childrens-health-wellbeing/healthy-holidays

To access your funded place, you will need a Unique Reference Number that you can receive from school or your case worker.

You can contact us on healthyholidays@rotherham.gov.uk

@RotherhamHAF

You can find out further information by visiting www.rotherham.gov.uk/childrens-health-wellbeing/healthy-holidays

Would like more information on how to apply for free school meals? Please visit www.rotherham.gov.uk/benefits/free-school-meals





@Rotherhamhealthyholidays

# Rotherham CU Sept 2023 Learning Destinations





\*Watch this space for BRAND NEW Learning Destinations coming soon...





Gillian Banks Theatre School 👌

oh

Helen O'Grady Drama Academy (Rotherham)



Dance and Theatre

Jack's Theatre School (Catcliffe) JACK'S THEATRE



Academy

#### Art, Culture & Music

**Rotherham Music** 

**Maltby Miners' Welfare Training Band** 

Sarah Anne Bush Music



#### \*\*Not on the list?\*\*

If your activity provider isn't vet on the list, then nominate them here:

https://bit.ly/CUNominatea **LearningDestination** 

We'll get in touch and invite them to join us...and it's FREE!



#### **Uniformed Organisations**

11th Rotherham Guides (Whiston) 12th Rotherham Scout Group (Swallownest) 35th Rotherham (St James, North Anston) Scout Group 9th Rotherham Scout Group (Rawmarsh)





#### Find their details here:

www.childrensuniversity.co.uk/activity-search/



\*Watch this space for BRAND NEW Learning Destinations coming soon...



## Doncaster Children's University Learning Destinations Autumn 2023

#### Dance, Theatre & Music

1-2-1 Music Lessons at Your Music Academy A Mind Apart Theatre Company (Performing Arts Classes & After School Clubs) Arabesque Dance School Adams Academy of Dramatic Arts All That Jazz School of Dance and Acro Allegro Theatre Dance Academy Cadenza4Kids Music Lessons & Activities Cast Youth Theatre Claire Anderson School of Theatre & Dance Cre8tive Dance Company Dance & Fitness at KT Danz Studios FAB School of Dance **Guitar Lessons** Haydans Dance Company Holly Anderson Speech & Drama Laura's Dance Academy Nadine Martin Academy of Irish Dancing Nellie Stages School of Theatre Dance RFS School of Dance -New Rossington **Ridgeway School of Dance** Stagecoach Performing Arts Sugar Kane's School of Dance Swaglets (The Point) Swag Choir (The Point) The McLeod Academy of Irish Dancing

#### Uniformed Organisations

9<sup>th</sup> Doncaster Scouts 10<sup>th</sup> Barnby Dun Scout Group 12<sup>th</sup> Kirk Sandall Brownies 19<sup>th</sup> Doncaster (Askern) Scout Group 22<sup>nd</sup> Doncaster Brownies

28th Doncaster Scout Group 42<sup>nd</sup> Scawthorpe Beaver Scout Group 42<sup>nd</sup> Scawthorpe Club Scouts Group 42<sup>nd</sup> Scawthorpe Scouts 55th Rainbows, Brownies & Guides 58th Doncaster Scout Group 61st Bentley Air Scouts Group 62<sup>nd</sup> Beavers (Thorne) 68th Doncaster (Hatfield) Scout Group 71st Doncaster Scouts Group (Hunafa) 9th Doncaster Danum (York Road) Scout Group Fire Cadets Fire Station Open Days Rainbows 5-7 Girl Guiding Sea Cadets Squirrel Wood 7th Doncaster Boy's Brigade & Girls Association Brownies (Scawthorpe)

#### Sport & Physical

Active Fusion All Stars Cricket Barnby Dunn CC Bentley Colliery Cricket Club (Junior) Armthorpe Kingfishers Swimming Club Bessacarr Football Club Chun Ma Taekwondo Tigers Clancy Briggs Balance Class Clancy Briggs Pedal Class Clancy Briggs Race Class (Biking) Dearne Valley Life Saving Club **Direct Martial Arts** Doncaster Fencing Club Doncaster Gymnastics Academy **Doncaster Knights Mini Juniors** Doncaster Martial Arts Centre (DMAC) Eagle Hoops BasketBall East West Martial Arts Elmfield Gymnastics &

Trampolining Club **Endeavour Martial Arts** Fir Tree Farm Equestrian Centre (Moss) - Horse Riding Lessons, Hacks, Stable Management. Football and Fitness Coaching (Sandall Beat Juniors) Football Club @ Rosedale Primary School Goals Football Coaching Green Star Canoe Club Harworth Colliery FC Horse Riding Lessons (Fir Tree Farm Equestrian Centre) **Kixx Football** Learn to Swim (DCLT) Martial Arts 4U Sna Askern Swimming Club Sport Works (Multi-Sports) Sprotbrough & Cusworth Crusaders Stefy Bull Boxing Academy Stefy Bull Boxing Academy (Free Junior Fitness) Stefy Bull Boxing Academy (Mini Hitters Non Contact Boxing) St Peter's Amateur Boxing Club Swimstars & Dolphins TaeKwonDo (Armthorpe, Scawsby Community Centre) **Tickhill Juniors** Traditional Japanese Ju Jitsu Trundle Lane Riding School Ultimate Taekwondo Club Vulcan Show Corps/Doncaster Danum Scout Band

#### Family Learning & Multi-Activity

All Aboard Family Workshop (The Point) Big Farmers at Boston Park Farm Blast Off To Planet Fun (Jane Keightley Author) Boston Park Farm Board Gaming at Bake Battle & Roll Cookstars (AFCL)

Conisbrough Castle Crafts and Creations Doncaster Danum Gallery, Library and Museum Doncaster Stories Literacy Lab (Mexborough) Edenthorpe Community Library Elsham Activity Centre (Team Building & Gel Master) Dtmsltd (First Aid for Children) Exhibitions at The Point Family Learning (AFCL) Hatfield St. Lawrence Church Journey Education Group Legacy Youth The ME Project (Artfully Adapting After COVID) **Playtime Workshops** Play Valley (Doncaster) P.O.P (Place of Potential) **Print Imperials** Rachaels Little Bookworms Reading on Your Head Relax Kids with Hollie Scotty's Heros Sensory Music Sundays (Cura-Care) The Creation Station Thorne Children's Church Tuneful Chatter (The Point) Treasure Kids (Life Church) Twisted Knot at the Hive Yorkshire Wildlife Park

#### Outdoors, Nature & Environment

Doncaster Forest School Forest Kind Friends of Sandall Beat Potteric Carr (Home Education) Potteric Carr (Home Education: Forest School) Reptile Rendezvous & Furry Friends (Animal Handling) Wildlings and Wellbeing CIC (Community Forest School)

#### Contact Us

Email: heather.coultard@don.ac.uk | liane.clark@don.ac.uk | rachel.tindall@don.ac.uk Facebook: DoncasterChildrensUniversity Twitter: @DoncasterChildU Address: Doncaster College, The Hub, Chappell Drive, Doncaster DN1 2RF Web: www.childrensuniversity.co.uk



# Sheffield CU Oct 2023 Learning Destinations



#### Dance and Theatre

A Mind Apart Theatre Company Constance Grant Dance Centre Create Dance Dance Unlimited Dinky Divas Dance Excel Dance Funky Dance Fever Grenoside Pantomime Grow Theatre Hype Dance Academy Montgomery Theatre Noodle Performance Arts Ltd Razzamataz Theatre School (Sheffield) Ruth Marsh School of Dancing Sheffield Theatres Spotlight School of Dance Stagecoach Sheffield Stepz Dance Academy

#### Galleries & Museums

Abbeydale Industrial Hamlet Museum Graves Gallery Kelham Island Industrial Museum Millennium Gallery National Emergency Services Museum Weston Park Museum

#### Outdoors, Nature & Environment

Discover TRIBE Foresteers Grow Theatre Rivelin Woodland Skills Secret Garden (Friends of Zion Graveyard) South Yorkshire Orienteers Springfield TARA Storybook Forest School

#### Study Support & Tuition

Explore Learning - Sheffield

Kip McGrath Education Centres - Sheffield (East, Central, North, South East & South West)

KUMON - Crookes Centre

Tailored Tuition

The Learning Studio

#### Science, Technology, Engineering & Maths

Amazelab ComputerXplorers Discovery STEM Education Imagination Gaming Maker Futures (Uni of Sheffield) Steamworks FabLab Uni of Sheffield - science and engineering

#### History & Heritage

Abbeydale Industrial Hamlet Arriba Learning Japanese Play Group and Study Club Manor Lodge Discovery Centre Penny Rea Projects Se habla Espanol Sheffield Chinese School Sheffield Young Archaeologists Club

#### Literacy & Languages

Arriba Learning Japanese Play Group and Study Club Learn Spanish with Liz Se habla Espanol Sheffield Chinese School Speaque Star Mandarin School Sheffield Libraries - Broomhill, Burngreave, Central Children's, Chapeltown, Crystal Peaks, Darnall, Ecclesall, Ecclesfield, Firth Park, Frecheville, Gleadless, Greenhill, Highfield, Hillsborough, Jordanthorpe, Manor, Newfield, Park, Parson Cross, Southey, Stannington, Stocksbridge, Tinsley, Totley, Upperthorpe, Walkley, Woodhouse, Woodseats

#### Family Learning & Multi-activity

Foxhill Forum Heeley Parish Church Imagination Gaming MASKK Sheffield BID Sheffield Family Learning Sheffield Hallam Uni - Outreach activities Sheffield Young Carers Project Sparkle Sheffield Springfield TARA St Mary's Church - Handsworth ZEST

#### Art, Culture & Music

AS Music School **Broomhill Music** Concord Allstars Junior Marching Band Concord Youth Music (see above) Create Sheffield (Sheffield Adventures) Harmony Music School Ignite Imaginations Kids Arts Academy OpenUp Sheffield Peter Burt - Piano and Guitar lessons Rivelin Co Sheffield Music Academy Sheffield Music Hub Sheffield Theatres Silverwood Music School Yorkshire Artspace

#### Mental & physical health & wellbeing support

MIni First Aid (Sheffield) Sheffield Young Carers Project Sparkle Sheffield

#### See next page for...

- Sports and physical activity - Uniformed organisations



#### Find their details here:

www.childrensuniversity.co.uk/activity-search/



# Sheffield CU Oct 2023 Learning Destinations





(Hallamshire) Academy of Tennis Active Kids at Sport Sheffield (University of Sheffield) Active Summer Camps Arches School Sports Partnership Awesome Walls (Sheffield) Castle Martial Arts Chapeltown Amateur Swimming Club Climbing Works Excel Martial Arts Fulwood Sports Club (John Mullins Squash Academy) Graves Health & Sports Centre Greentop Circus Grenoside Equestrian Centre High Green Gymnastics Academy Hillsborough Park Rangers Under 9s team King Edwards Swimming Pool Leisure United (formerly St George's Park) - Graves, Thorncliffe & Westfield Centres Little Messys Sheffield Pilsung Taekwondo (EISS centre) Sheffield City Trust - Concord Sports Centre, EISS, Heeley, Hillsborough, Ice Sheffield, Ponds Forge, Springs, & Westfield Centres

#### Sport & Physical

Sheffield Diving Sheffield Gymnastics Academy Sheffield Hatters Community Basketball Club Sheffield Hawks Rugby Club Sheffield Horangi Taekwondo Sheffield Lifesaving Club Sheffield Roller Hockey Academy Sheffield United Community Foundation Football Camp Sheffield United Cricket Club Sheffield Wednesday FC Community Programme Sheffield Wildcats Rink Hockey Club South Yorkshire Orienteers Thorncliffe Health & Sport Centre Underbank Outdoor Activity Centre (AKA Peak Adventures) Westfield Junior Badminton Club Woodhouse Junior Football Club Wortley Rugby Union Club Yong-gi Tae kwon do **ZEST** 

#### Uniformed Organisations

1st Hallam and Crosspool Rainbows 1st Beighton Brownies 2nd Beighton Rainbows 18th Sheffield Girls' Brigade 25th Sheffield (Ecclesfield) Scout Group 35th Sheffield St Oswald's Scout Group 54th Sheffield Boys' Brigade 54th Sheffield (St Luke's Rainbows, Brownies) 54th Sheffield (Lodge Moor) Guides 57th Fulwood Rainbows 74th Oak Street Scout Group 89th (Shortbrook) Brownies 142nd (Sheffield) Frecheville Brownies 142nd (Sheffield) Fulwood Scout Group 146th Sheffield Scouts 150th Wadsley Scouts 160th Sheffield Brownies 170th Sheffield Brownies 172nd (St Peter's) Greenhill Brownies 173rd (St Peter's) Sheffield Rainbows 173rd Sheffield Scout Group (Woodhouse) 186th Sheffield Scout Group 192nd Sheffield Rainbows (High Green) 192nd Sheffield Brownies (High Green) 192nd Sheffield Guides (High Green) 205th Sheffield Rainbows 205th Sheffield Brownies 205th Sheffield Guides 219th Sheffield Scouts 229th Sheffield (Greenhill) Scouts 230th Sheffield (Gleadless) Scouts 265th Sheffield Scouts 267th Sheffield (Dore) Scout Group 273rd Handsworth Beavers, Cubs & Scouts 280th Norton St James Scout Group - Beaver colony

#### See first page for...

- Dance & Theatre
- Galleries & Museums
- Outdoors, Nature & Environment
- Study Support
- Science, Technology, Engineering & Maths
- History & Heritage
- Literacy & Languages
- Family Learning & Multi-activity
- Art, Culture & Music - Mental Health &
- Wellbeing Support



Find their details here: www.childrensuniversity.co.uk/activity-search/

# Nominate a Learning Destination!



Do you know an activity provider who'd make a GREAT Learning Destination?

Nominate them today: <u>https://bit.ly/CUNominateaLearningDestination</u>



We'll contact them with more info, and invite them to join Rotherham Children's University. Once they're validated, you and your friends will be able to earn CU credits at their activities, if you have a CU Passport to Learning

for more info, contact h.oades@shu.ac.uk



### WHY NOT PRINT THIS PAGE, CUT OUT THE SLIPS AND TAKE THEM ALONG TO ACTIVITY PROVIDERS TO INVITE THEM TO JOIN ROTHERHAM CU?







#### I am a member of Rotherham Children's University (CU) and I'd LOVE it if this club/group joined in too!

I earn CU credits for choosing to take part in high quality, learning activities in my own time. These credits lead to 30 different awards, as well as them helping to build my confidence, motivation, and self-esteem, develop skills, make new friends and have fun. Ask me to tell you about it!

It would be AMAZING if children were able to collect CU credits for taking part in activities here too, but we can't until this organisation is registered. It's FREE for you to join, and a really quick and easy process. Just add a few details on the link below and the CU Team will be in touch: www.childrensuniversity.co.uk/get-involved/learning-providers/ Once registered, you don't have loads of paperwork to fill in plus it might even bring in more members to our group. There's lots of benefits for you as well - free publicity is just one of them!

Contact Helen Oades (h.oades@shu.ac.uk or 07760 116874) for more info. I hope you'll be able to join soon so I can earn more CU awards! 🔻 举



# You're invited! 🖈



#### I am a member of Rotherham Children's University (CU) and I'd LOVE it if this club/group joined in too!

I earn CU credits for choosing to take part in high quality, learning activities in my own time. These credits lead to 30 different awards, as well as them helping to build my confidence, motivation, and self-esteem, develop skills, make new friends and have fun. Ask me to tell you about it!

It would be AMAZING if children were able to collect CU credits for taking part in activities here too, but we can't until this organisation is registered. It's FREE for you to join, and a really quick and easy process. Just add a few details on the link below and the CU Team will be in touch: www.childrensuniversity.co.uk/get-involved/learning-providers/ Once registered, you don't have loads of paperwork to fill in plus it might even bring in more members to our group. There's lots of benefits for you as well - free publicity is just one of them!

Contact Helen Oades (h.oades@shu.ac.uk or 07760 116874) for more info. I hope you'll be able to join soon so I can earn more CU awards! 🔻 🌂







#### I am a member of Rotherham Children's University (CU) and I'd LOVE it if this club/group joined in too!

I earn CU credits for choosing to take part in high quality, learning activities in my own time. These credits lead to 30 different awards, as well as them helping to build my confidence, motivation, and self-esteem, develop skills, make new friends and have fun. Ask me to tell you about it!

It would be AMAZING if children were able to collect CU credits for taking part in activities here too, but we can't until this organisation is registered. It's FREE for you to join, and a really quick and easy process. Just add a few details on the link below and the CU Team will be in touch: www.childrensuniversity.co.uk/get-involved/learning-providers/ Once registered, you don't have loads of paperwork to fill in plus it might even bring in more members to our group. There's lots of benefits for you as well - free publicity is just one of them!

Contact Helen Oades (h.oades@shu.ac.uk or 07760 116874) for more info. I hope you'll be able to join soon so I can earn more CU awards! 🔻 🏹







#### I am a member of Rotherham Children's University (CU) and I'd LOVE it if this club/group joined in too!

I earn CU credits for choosing to take part in high quality, learning activities in my own time. These credits lead to 30 different awards, as well as them helping to build my confidence, motivation, and self-esteem, develop skills, make new friends and have fun. Ask me to tell you about it!

It would be AMAZING if children were able to collect CU credits for taking part in activities here too, but we can't until this organisation is registered. It's FREE for you to join, and a really quick and easy process. Just add a few details on the link below and the CU Team will be in touch: www.childrensuniversity.co.uk/get-involved/learning-providers/ Once registered, you don't have loads of paperwork to fill in plus it might even bring in more members to our group. There's lots of benefits for you as well - free publicity is just one of them!

Contact Helen Oades (h.oades@shu.ac.uk or 07760 116874) for more info. I hope you'll be able to join soon so I can earn more CU awards! 🔻 本